



TELESCOPIC HANDLER | MID-RANGE

Gross power: 63kW/85hp – 97kW/130hp, Lift capacity: 3100kg – 4100kg, Lift height: 7m – 16.7m







JCB LOADALL: THE WORLD'S FAVOURITE TELEHANDLERS.

Telescopic handlers are now one of the world's favourite construction vehicles, and no wonder; these versatile machines offer the best features of a mobile crane, wheel loader, and a forklift all in one efficient package. The combination of forward and vertical reach are simply unsurpassed by anything else on the site, meaning that you can place more materials in less time.

JCB pioneered the very concept itself back in 1977, and remains market leader to this day. One reason for our success is that we are a company that manufactures a high percentage of our machines' componentry including engine, axles, rams, chassis' and booms. This means that a JCB telescopic handler is perfectly matched to our customers' requirements, our components are fully integrated and its levels of build quality are unsurpassed. Our T2/3 JCB DIESELMAX engine, for example, is a highly productive unit that's designed to work in perfect harmony with our own full drivetrain. And we manufacture all of our own chassis' and booms, which means we can ensure the very highest levels of structural integrity to cope with the demands of the construction industry.

Through our worldwide dealer network you have a 'one stop shop' for parts and service and the service intervals of a JCB Loadall are extended and our maintenance procedures are simplified. Our telescopic handlers remain highly desirable long after their initial purchase. So much so that, throughout the world, JCB telescopic handlers can boast high residual values.

All of which means that if you want the most productive, the safest and the most efficient telescopic handler with the lowest possible cost of ownership, then you really only have one choice: a JCB Loadall.

The world of the telehandler

- Increase productivity and efficiency by mechanising manual jobs, enabling material placement and handling.
- Enhance site operations and maximise valuable site space by stacking materials at height or beyond obstacles.
- Reduce risk of material damage and associated costs by reducing the need for unnecessarily rehandling material.

www.accesshire.net

- Enjoy maximum versatility and save on operating costs by replacing multiple machines such as a mobile crane, skid steer, forklift truck and wheel loader with a telehandler.
- Reduce site accidents by lessening the amount of site traffic. The JCB Loadall is also easy to operate and can boast unmatched visibility around the machine ensuring site workers remain visible at all times.



<u>**13 40 00**</u>





Sector Secto



ULTIMATE PERFORMANCE, ULTIMATE PRODUCTIVITY.

THE MID-RANGE TELESCOPIC HANDLER RANGE IS DESIGNED TO MAKE THE MOST EFFICIENT USE OF YOUR TIME AND MONEY. THAT MEANS YOU CAN EXPECT SUPERLATIVE PERFORMANCE, VERSATILITY, VISIBILITY, CYCLE TIMES AND ERGONOMICS. CLASS-LEADING PRODUCTIVITY IS, THEREFORE, A GIVEN. The JCB-built DIESELMAX engine produces its power and high torque at low engine speeds for great responsiveness, and our range of Loadall models means you can find the perfect machine for your requirements, whether that be travelling on the road to handling material on site.

A productive machine.

A JCB mid-range telescopic handler is extremely manoeuvrable making it easy to operate in confined spaces; the compact wheelbase and large steering lock aneles save you valuable travel time on site.

Telescopic handlers come with 4WD as standard (optional 2WD can also be selected to minimise tyre wear and fuel use when roading), helping you maintain plenty of traction and performance in soft, muddy areas. A limited slip differential in the front axle is an option too.*

Productive lifting and hydraulics.

JCB's optional Smoothride System (SRS)* cushions shocks from the boom, improving load retention and increasing operator comfort (and therefore productivity) when travelling at speed on the road or on uneven fields.

*Model dependant

handler range offers either a 63kw (85hp), 74kw (100hp) or a 97kw (130hp) DIESELMAX engine (model dependant), for optimal machine matching to the environment.

The JCB quickhitch system makes attachmentchanging quick and easy.

For the most efficient lifting, extending and pushing – our class-leading hydraulics will give you the fastest cycle times.

On our three and four stage boom machines we fit stabilisers for increased stability and lift performance (not available on 535-95).





TELESCOPIC HANDLE

TELESCOPIC HANDLER MID-RAN





ULTIMATE PERFORMANCE, ULTIMATE PRODUCTIVITY

Productive controls.

A mid-range telescopic handler has three selectable steer modes. There's two-wheel steer, which is ideal for travelling at high speed on the road; four-wheel steer for working in tight spaces; and crab steer for manoeuvring close to walls and buildings.

An optional reversing fan can be used to clear dust and debris from the cooling system to maintain performance.

For added versatility, all JCB telescopic handlers are fitted as standard with a single boom auxiliary feature which can power a wide range of attachments.







TELESCOPIC HANDLER MID-RANGE

Sector State S



A SOUND INVESTMENT.

THE JCB TELESCOPIC HANDLER IS A HIGHLY VERSATILE MACHINE WITH ADDED DURABILITY, LIFT CAPACITIES OF UP TO 4,100KG, LIFT HEIGHTS OF UP TO 16.7M AND A WIDE RANGE OF ATTACHMENTS, THE JCB TELESCOPIC HANDLER CAN REPLACE THE NEED FOR HIRING EXTRA MACHINES SUCH AS CRANES, LOADING SHOVELS, FORK LIFT TRUCKS, SWEEPERS AND AERIAL WORK PLATFORMS. THE JCB TELESCOPIC HANDLER WILL BE THE ONLY MACHINE YOU NEED ON SITE.

JEE

by producing nign levels of power and torque even at engine speeds as low as 1300–1400rpm, DIESELMAX can provide fuel-efficient matching of transmission and hydraulics.

JCB DIESELMAX performance.

 The JCB DIESELMAX engine has been designed from scratch to give you performance you can depend on.

It's an amazing piece of engineering, featuring an advanced combustion system that not only complies with Tier 3 Stage 3 emissions, but with future Tier 4/ Stage 4 compliance built into the engine design. So, with minimal installation changes required in the next decade, this engine is an excellent business investment for today and tomorrow.

TELESCOPIC HANDLER MID-RANGE





A SOUND INVESTMENT



Further efficiency.

■ A JCB telescopic handler is a great asset in so many respects, not least financially – huge global demand, plus legendary productivity, plus superb build quality equals maximum resale value.

4 Lower Powershift oil levels deliver 1% fuel savings.





TELESCOPIC HANDLER MID-RANGE





THE STRONGEST CONTENDER.

IN ORDER TO BE TRULY EFFICIENT, OUR MID-RANGE TELESCOPIC HANDLERS ARE DESIGNED TO PROVIDE YOU WITH MAXIMUM UPTIME. TO DO THAT, WE BUILD OUR MACHINES TO BE AS TOUGH AS POSSIBLE, USING TOP QUALITY COMPONENTS AND INNOVATIVE MANUFACTURING PROCESSES. THIS, IN TURN, ENSURES MAXIMUM SERVICE LIFE.



Tough boom design.

For ultimate strength and durability, we've built in large boom overlaps of more than 1.0m on all of our machines.

Hoses are routed through the boom for maximum protection.

Built-in protection.

Bonnets on mid-range telescopic handlers are protected from damage by being side-mounted on the chassis and recessed.

Our mid-range telescopic handlers have fold-up rear lights that can be kept clear and well protected from on-site damage.

D Opt for front and top screen roof guards for added protection from falling objects.

Heavy-duty axle feet help a mid-rangetelescopic handler to absorb the stresses generated during material rehandling applications.

To protect our mid-range telescopic handlers from corrosion over the long term, we dip the cab in electrophoretic alloy before painting it.



TELESCOPIC HANDLER MID-RANGE





THE STRONGEST CONTENDER

Durable components.

The new mid-range telescopic handler range's stringent testing programme has included prolonged high stress loading of the chassis, boom and other key components, as well as cold climate testing and repeated transmission use over thousands of cycles.

The lift, tilt and extension rams are held in place by keyhole castings for even greater structural integrity.

To prove how good our DIESELMAX engines are, we've tested them in 70 different machines across the toughest applications and environments.

1D The one-piece fully welded chassis maximises strength and minimises weight.

11 At JCB, we make our own hydraulic cylinders, cabs, axles, transmissions and engines – all designed to work in perfect harmony for optimum reliability.









TELESCOPIC HANDLER MID-RANGE

📞 13 40 00 🛛 🕀 www.accesshire.net



A SLICK OPERATION.

JCB TELESCOPIC HANDLERS OFFER **BEST-IN-CLASS COMFORT WITH:** ONE OF THE LARGEST CABS IN THE **INDUSTRY, CLASS-LEADING NOISE** LEVELS, EXCELLENT AIRFLOW, **VENTILATION AND DEMISTING,** WITH OPTIONAL AIR CONDITIONING, AND A FULLY ADJUSTABLE SUSPENSION SEAT AND STEERING **COLUMN FOR THE OPTIMUM DRIVING** POSTURE. THE WHOLE POINT OF ANY CAB IS TO PUT THE OPERATOR IN **CONTROL, AND JCB TELESCOPIC** HANDLERS DO THIS WITH SIMPLICITY AND STYLE. ERGONOMIC, INTELLIGENT **ARRANGEMENT OF ALL DIALS AND** SWITCHES MAKES FOR INTUITIVE AND **RELAXED OPERATION.**

Ergonomic controls.

JCB cab offers a uniform airflow, hot or cold to the operator through 8 different vents generating a comfortable operator environment.

Backlit switches are crystal clear, even in the dark.

Correct the perfect driving position, opt for the easily adjustable tilting telescopic steering column.













1



A SLICK OPERATION



Comfort and convenience.

The optional cab, front, rear and boom work lights provide excellent visibility.

Visibility on a mid-range telescopic handler is excellent, courtesy of direct glazing large roof screen and low profile bonnet.

In addition we have angled our roof bars to ensure maximum visibility when placing at height.

On our 540-170 mid-range telescopic handler we have fitted a servo joystick for fast and precise control (optional on a 535-140/535-125).

The exterior top door slam latch is new – you can now close the upper door from outside and hold the door ajar.







TELESCOPIC HANDLER MID-RANGE

% 13 40 00



SAFE AND SECURE.

A JCB MID-RANGE TELESCOPIC HANDLER CAN SAVE MORE THAN JUST TIME AND MONEY – IT CAN SAVE ITSELF AND ITS OPERATOR FROM POTENTIALLY DANGEROUS SITUATIONS. WE EQUIP OUR LOADALLS WITH STRINGENT SAFETY MEASURES TO PROTECT FROM ACCIDENTS, AS WELL AS EFFECTIVE SECURITY TECHNOLOGY TO GUARD AGAINST THEFT.

For quick, easy and safe access, JCB mid-range telescopic handlers have a three-point access and two cab steps.

Hose burst check valves on the rams prevent collapse if a hose fails.

A JCB mid-range telescopic handlers has excellent rearward and off-side visibility, courtesy of a low boom and bonnet profile and low boom pivot.

A JCB telescopic handlers comes equipped with a full set of side and rear view mirrors for all round visibility and safety compliance.

For extra safety, a reverse alarm is standard-fit on all mid-range telescopic handlers.

JCB factory-fit immobilisers, can either be activated by a unique key or optional push button PIN system, that automatically arm themselves after a certain period following engine shutdown. LiveLink available in certain territories.











% 13 40 00



LESS SERVICING, MORE SERVICE.

NATURALLY, YOU WANT YOUR MID-RANGE TELESCOPIC HANDLER TO SPEND AS MUCH TIME AS POSSIBLE AT WORK, NOT BEING WORKED ON. WHICH IS WHY JCB LOADALLS HAVE LONG SERVICE INTERVALS; AND, WHEN MAINTENANCE DOES NEED TO BE CARRIED OUT, YOU'LL FIND OUR MACHINES ARE EASY AND QUICK TO SERVICE. For fast, easy inspection of 3 sides of the engine, mid-range telescopic handlers have a large, wide service bay, accessed by a gas-assisted bonnet.



1 All daily checks, greasing and serviceable components can be accessed at ground level.

The filters on a telescopic handler (engine oil, hydraulic oil and fuel) are centrally located for fast, easy servicing. The air filter is easily accessible, and its double-element design simplifies cleaning. The fact that we design our mid-range telescopic handlers to be fast and easy to service, ensures we have best-in-class SAE serviceability ratings.

You can access a mid-range telescopic handler's battery easily (and without specialist tools) via a lockable cover that's opened with the ignition key.

The diesel tank is also easy to get to, and can be filled from ground level. For protection from dirty fuel, there's an integral pre-filter in the filler neck.

A dry lubricant system means a telescopic handler's wear pads are extremely durable, with service intervals of 500 hours.







TELESCOPIC HANDLER MID-RANGE

L 13 40 00



LIVELINK, WORK SMARTER.

LIVELINK IS AN INNOVATIVE SOFTWARE SYSTEM THAT LETS YOU MANAGE JCB MACHINES REMOTELY – ONLINE, BY EMAIL OR BY MOBILE PHONE. ACCESS USAGE OF MACHINE WITH DATA STORED AT A SECURE CENTRE.

Productivity and cost benefits By providing information on hour usage, JCB Livelink helps to monitor and improve productivity. Machine location information can help improve efficiency and perhaps even reduce insurance costs.











Security benefits

Livelink's real-time geofencing alerts tell you when machines move out of predetermined zones, and real-time curfew alerts inform you of unauthorised usage. Further benefits include real-time location information.



TELESCOPIC HANDLER MID-RAN





VALUE ADDED.

JCB'S WORLDWIDE CUSTOMER SUPPORT IS FIRST CLASS. WHATEVER YOU NEED AND WHEREVER YOU ARE, WE'LL BE AVAILABLE QUICKLY AND EFFICIENTLY TO HELP MAKE SURE YOUR MACHINERY IS PERFORMING TO ITS FULL POTENTIAL.

<u>****</u> 13 40 00



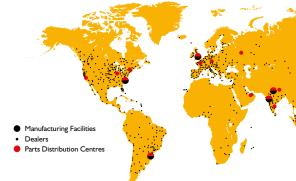
Our Technical Support Service provides instant access to factory expertise, day or night, on hand to provide fast, flexible, competitive quotes.

The global network of JCB Parts Centres is another model of efficiency; with 16 regional bases, we can deliver around 95% of all parts anywhere in the world within 24 hours. Our genuine JCB parts are designed to work in perfect harmony with your machine for optimum performance and productivity.



☑ JCB offers comprehensive extended warranties and service agreements, as well as service-only or repair and maintenance contracts. Irrespective of what you opt for, our maintenance teams around the world charge competitive labour rates, and offer non-obligation quotations as well as fast, efficient insurance repair work.



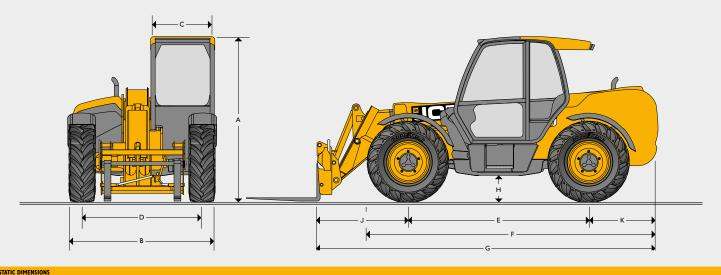


TELESCOPIC HANDLER MID-RANGE



SPECIFICATION

TELESCOPIC HANDLER MID-RANGE



1achine model		531-70	541-70	535-95	533-105	535-125 HiViz	535-140 HiViz	540-140	540-170
A Overall height	m	2.49	2.49	2.49	2.49	2.59	2.59	2.59	2.69
B Overall width (over tyres)*	m	2.23	2.23	2.36	2.36	2.35	2.35	2.35	2.44
C Inside width of cab	m	0.94	0.94	0.94	0.94	0.94	0.94	0.94	0.94
D Front track	m	1.81	1.81	1.87	1.87	1.90	1.90	1.90	1.90
E Wheelbase	m	2.75	2.75	2.75	2.75	2.75	2.75	2.90	2.75
F Overall length to front tyres	m	4.38	4.38	4.38	4.38	4.74	4.74	5.18	5.08
G Overall length to front carriage	m	4.99	4.99	4.99	5.38	5.80	6.23	6.25	6.36
H Ground clearance	m	0.40	0.40	0.40	0.40	0.40	0.40	0.355	0.40
J Front wheel centre to carriage	m	1.25	1.25	1.20	1.62	1.68	2.11	1.65	1.94
K Rear wheel centre to rear face	m	0.99	0.99	1.04	1.01	1.37	1.37	1.70	1.67
Overall width with stabilisers fully deployed	m	NA	NA	NA	2.63	2.57	2.57	2.73	3.55
Outside turn radius (over tyres)	m	3.7	3.7	3.7	3.7	3.75	3.75	4.10	4.10
Carriage rollback angle	degrees	42.6	42.6	41.0	41.2	37.0	37.0	41.5	39
Carriage dump angle	degrees	37.5	37.5	24.0	24.0	12.5	12.5	9.8	8.8
Weight	kg	7060	7850	8215	8850	9720	10880	11090	12060
Tyres		15.5/80-24	15.5/80-24	15.5/80-24	15.5/80-24	15.5/80-24	15.5/80-24	15.5/80-24	15.5/80-24

\$ 13 40 00



TELESCOPIC HANDLER MID-RANGE SPECIFICATION

LIFT PERFORMANCE							
	531-70	541-70	535-95				
	3,100 kg 7 3,000 kg 2,000 kg 1,500 kg 1,250 kg 1,2	4.100 kg 3.300 kg 2.500 kg 4.100	3500 kg 1600 k				
Maximum lift capacity	g 3170	4100	3500				
Lift capacity to full height	sg 2400	2500	1600				
Lift capacity at full reach	g 1250	1500	500				
Lift height	m 7.0	7.0	9.50				
Reach at maximum lift height	m 0.48	2.94	2.43				
Maximum forward reach	m 3.7	3.7	6.52				
Reach with I tonne load	m 3.7	3.7	5.08				
Placing height	m 6.3	6.3	8.78				
Complies with stability test EN 1459 Annex B.							

		535-95 Sway	533-105 Stabilisers retracted	533-105 Stabilisers extended	
	3,00 2,50 1,60 1,00 80		300 kg 300 kg 30	3300 kg 2500 kg 1500 kg 2000 kg 2000 kg 2 0 0 0 kg 2 0 0 0 0 kg 2 0 0 0 0 0 0 0 0 0 0 0 0 0 0 0 0 0 0 0	
Maximum lift capacity	kg	3500	3300	3300	
Lift capacity to full height	kg	1600	1000	3300	
Lift capacity at full reach	kg	500	375	1000	
Lift height	m	9.50	9.85	10.22	
Reach at maximum lift height	m	2.43	2.63	1.91	
Maximum forward reach	m	6.52	6.91	6.83	
Reach with I tonne load	m	5.08	4.83	6.83	
Placing height	m	8.78	9.44	9.82	
Complies with stability test FN 1459 Anney B					

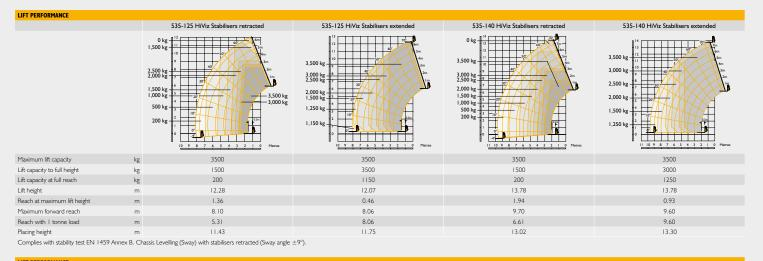
Complies with stability test EN 1459 Annex B.

**** 13 40 <u>00</u>



SPECIFICATION

TELESCOPIC HANDLER MID-RANGE







TELESCOPIC HANDLER MID-RANGE SPECIFICATION

ENGINE										
		531-70	541-70	535-95	533-105	535-125 HiViz	535-140 HiViz	540-140	540-170	
Engine 63kW (85hp) @ 2200rpm, 400Nm torque at 1300rpm		Standard	Standard	Standard	Standard	Standard	Standard	Standard	N/A	
Engine 74kW (100hp) @ 2200rpm, 512Nm torque at 1300rpm		Option	Option	Option	Option	Option	Option	Option	Standard	
Engine 97kW (130hp) @ 2200rpm, 550Nm toro	que at 1300rpm	Option	Option	Option	Option	Option	Option	Option	Option	
HYDRAULIC CYCLE TIMES										
		531-70	541-70	535-95	533-105	535-125 HiViz	535-140 HiViz	540-140	540-170	
Boom raise	s	7.2	8.8	9.1	8.8	10.4	13.5	15.1	22.7	
Boom lower	S	5.4	6.5	7.7	8.5	8.1	H	15.5	23.4	
Extend	S	6.8	6.8	10.5	13.2	15.7	15.6	19.5	18.3	
Retract	S	5	5	11.2	13.6	12.8	14.4	19.2	16.7	
Bucket dump	S	3.5	3.5	2.4	2.4	1.8	1.7	3.2	4.2	
Bucket crowd	S	2.9	2.9	3.5	3.4	2.3	2.0	2.5	4.6	
HYDRAULICS			TRANSMISSION		TRANSMISSION	Torque converter, 4 speed powershift gearbox. Travel speed 531-70/541-70/535-95/533-105: 29kph, 33kph (when 2/4WD select is specified).				
	Hydraulic System Pressure (bar)		Max. Pump flow (litres)							
531-70	241		82			Travel speed 535-125/535-140 540-140/540-170: 29kph. Optional 33kph transmission.				
541-70	260		82		BRAKING	Service brake: Servo-assisted, hydraulically oil-immersed multi-disc on front and rear axle.				
550-80	260		140			Parking brake: Hand operated disc brake on output of gearbox. (97kW/130hp – oil immersed disc type).				
535-95	241		82 C		CAB	Conforms to ROPS ISO 3471 and FOPS ISO 3449				
533-105	241		82		OPTIONS	Front and rear working lights, rotating flashing beacon, fire extinguisher, traction and industrial tyres,				
535-125	260		260		UPTIONS	Front and rear working lights, rotating flashing beacon, fire extinguisher electrical 2/4WD select, limited slip differential in front axle, windscree				
535-140	110	0				seat, deluxer a seat, minica sing oracicitami non and, windocer and organis, an suspension seat, deluxer ad trim, roci and front screen bindr, radio ki, air conditioning, reversing fan, deluxe trim, armrest (SLC only), roof moulding, single lever control (model dependant).				
540-140	241		103							
540-170	260		90+72			Single lever mechanical jo	ystick, with push button exte	nd and retract.		

www.accesshire.net **** 13 40 00





WE'VE GOT THEM ALL.

Your nearest JCB dealer

Mid-Range Telescopic Handler

Gross power: 63kW/85hp – 97kW/130hp Lift capacity: 3100kg – 4100kg Lift height: 7m – 16.7m Bucket capacity: 0.265 – 0.995m³

JCB Sales Asia Pacific Pte Ltd, 50 Collyer Quay, OUE Bayfront, #04-04 Singapore 049321. Tel: +65 6690 4222

Download the very latest information on this product range at: www.jcb.com

©2009 JCB Selss. All rights reserved. No part of this publication may be reproduced, stored in a retrieval system, cor transmitted in any form or by any other means, electronic, mechanical, hotoccoping or otherwise, without prior permission from JCB Selse. All references in this publication to operanting weights, sizes, capacites and there performance measurements are provided for guidance or all rank may well speciately come the east begation of markins. The Youdan of therefore hereide upon in relation to subtility for a particular application. Guidance and advice should alway be sought from your JCB Dealer. JCB revenues the right to charge specifications without notice. Illustrations and specifications shown are include costed in camerar and accouncies. The JCB No is a reserved the right to charge specifications without notice. Illustrations and specifications shown in related costed in camerar and accouncies. The JCB No is a reserved the right to charge specifications without notice.



9999/5776 en-SEA 10/15 Issue 1 (T3)

L 13 40 00