

1230ES



Performance

Platform Height – Elevated	12 ft	3.66 m	
Platform Capacity	500 lb	227 kg	
Lift Time*	12 sec.		
Lower Time*	12 sec.		
Maximum Drive Height	Full Height		
Weight	1,765 lb	800.6 kg	
Drive Speed			
Lowered	3 mph	4.8 kmph	
Elevated	0.5 mph	0.8 kmph	
Gradeability	25%		
Turning Radius			
Inside	5 in.	13 cm	
Outside	4 ft 10 in.	1.46 m	

^{*}Lift and lower times shown are approximate.

Standard Specifications

Power Source

Charger	20 Amp Automatic (120V/240V – 50/60 HZ)		
Batteries Drive	4 x 6V 220 amp-hr 24V Electric, 8 hp (6kW)		
Tires			

• Standard **Brakes**

• Electric, Friction (On Drive Wheels)

Hydraulic System

 Capacity 1.88 gal. (7.1 L)

Standard Features

- · Industry leading duty cycles
- Controls and electrical system common with ES Series scissor lift
- Joystick with fully proportional lift and drive
- All-steel platform deck and rails
- Saloon-style entry gate
- Standard 110 V AC wiring to platform
- Corner tool tray
- Automatic traction control
- Steel swing-out battery doors with heavy duty hinges

- Mechanical Pothole Protection System
- All motion alarm

318 x 100 Non-Marking Solid

- · Tilt alarm and light
- · Battery condition indicator
- Horn
- Hourmeter
- Powder paint coating
- · Lanyard attachment points
- Integrated lifting and tie-down points
- Machine can be lifted by forks from either side
- · Pressure check port



This model rated for indoor use only.

Accessories & Options

- Flashing amber beacon
- 900W AC Inverter/charge



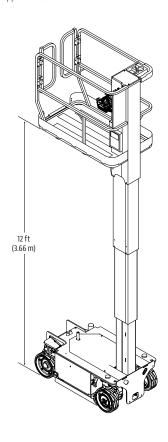
1230ES

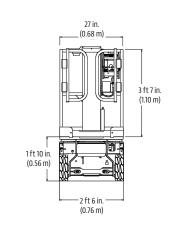
MAST LIFT

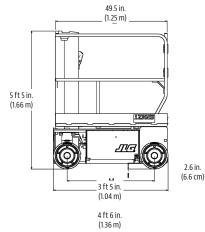


Dimensions

All dimensions are approximate.







The JLG "1 & 5" Warranty

We provide coverage for one (1) full year, and cover all specified major structural components for five (5) years. Due to continuous product improvements, we reserve the right to make specification and/or equipment changes without prior notification. This machine meets or exceeds applicable ANSI and CSA requirements based on machine configuration as originally manufactured for intended applications. Please reference the serial number plate on the machine for additional information.

Part No.: 3131309 R0521_01_A92.20 Printed in USA

JLG Industries, Inc.

1 JLG Drive McConnellsburg, PA 17233-9533 Telephone 717-485-5161 Toll-free in US 877-JLG-LIFT Fax 717-485-6417

www.jlg.com

An Oshkosh Corporation Company