

1350SJP

ULTRA SERIES BOOM LIFT



Performance

Platform Height 41.30 m Working Height 43.30 m Horizontal Reach 24.38 m 360° Continuous Swing Platform Capacity — Restricted 450 kg 230 kg Platform Capacity — Unrestricted Platform Rotator 180° JibPLUS® Length 2.44 m Horizontal Motion 180° Vertical Motion 130° (+75/-55) Weight 20,400 kg Drive Speed - Lowered 5.2 km/h 0.5 km/h Drive Speed - Elevated Gradeability 45% Turning Radius (Inside) Axles Retracted 4.39 m Axles Extended 2.44 m Turning Radius (Outside) Axles Retracted 6.86 m Axles Extended 5.89 m

Standard Specifications

Power Source

Diesel Engine Deutz TD2011LO40 T4i Fuel Tank Capacity

55 kW 117 I

Hydraulic System

• 208.2 L

Tyres

Standard

445/50D710 24 Urethane-Filled

Standard Features

- Platform: 0.91 x 2.44 m Side Entry with Self-Closing Self-Locking Gate
- 2.44 m JibPLUS® Boom
- Selectable Capacity Envelope
- 180° Hydraulic Platform Rotator
- AC Receptacle in the Platform
- 5.5kVA Generator
- 1/2 in. Air Line to Platform
- 5 x 5 Degree Tilt Alarm/Indicator Light
- All Motion Alarm
- · Swing-Out Engine Tray
- 12V DC Auxiliary Power
- · Hourmeter

- Control ADE® System
- Full-time 4WD
- 3 Selectable Steering Modes
- Drive-out Extendible Axles
- Oscillating Axle
- Proportional Controls
- Gull-Wing Hoods
- 445/50D710 Urethane-Filled Rim Protector Lug Tread Tyres
- Platform Console Machine Status Light Panel*
- · Lifting/Tie Down Lugs
- Engine Distress Warning/Shutdown— Selectable via JLG Analyzer



Accessories & Options

- .91 x 1.83 m Platform Entry
- Mesh to Mid Rail
- Light Package¹
- · Special Hydraulic Oils
- · Console Cover
- Corner Storage Tray
- ClearSky®
- SkyGuard™
- Pipe Racks
- Cable Tray Carrier

1. Includes platform mounted worklights and drive/backup lights

^{*} Provides indicator lights at platform control console for system distress, fuel level, low fuel, 5 degree tilt light, and foot switch status.



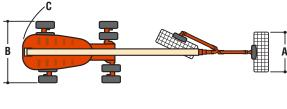
1350SJP

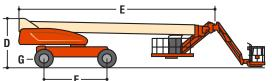
LITRA SERIES BOOM LIE



Dimensions

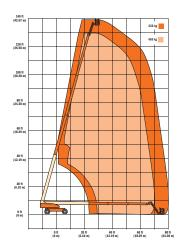
All dimensions are approximate.





A. Platform Size	0.91 x 2.44 m
B. Overall Width Axles Retracted	2.49 m
Overall Width Axles Extended	3.81 m
C. Tailswing	1.68 m
D. Stowed Height	3.05 m
E. Overall Length Jib Stowed	11.86 m
Overall Length Jib Deployed	14.89 m
F. Wheel Base	3.81 m
G. Ground Clearance	
Axle	30 cm
Chassis	65 cm

Range Chart





The JLG "1 & 5" Warranty

ILG Industries, Inc. backs its products with its exclusive "1.8.5" Warranty. We provide coverage on all products for one (1) full year and cover all specified major structural components for five (5) years. Due to continuous product improvements, we reserve the right to make specification and/or equipment changes without prior notification. This machine meets or exceeds AS/NZS 1418.10 2011 as originally manufactured for intended applications.

JLG Industries (Australia) 358 Park Road

358 Park Road Regents Park, NSW 2143 Telephone 02 8718 6300 Fax 02 8718 6377

www.jlg.com.au

An Oshkosh Corporation Company