

1200SJP

ULTRA SERIES BOOM LIFT



Performance

Platform Height 36.58 m Working Height 38.58 m Horizontal Outreach 22.86 m 360° Continuous Swina Platform Capacity-Restricted 450 kg Platform Capacity-Unrestricted 230 kg Platform Rotator 180° Hydraulic JibPLUS® Length 2.44 m Horizontal Motion 180° Vertical Motion 130° (+75/-55) Weight1 18,500 kg Drive Speed — Lowered 5.2 km/h ${\it Drive Speed-Elevated}$ 0.5 km/h Gradeability 45% Turning Radius (Inside) Axles Retracted 4.39 m Axles Extended 2.44 m Turning Radius (Outside) Axles Retracted 6.86 m Axles Extended 5.89 m

1. Certain options or country standards increase weight.

Standard Specifications

Power Source

Diesel Engine Deutz TD2011LO40 Tier 4i Fuel Tank Capacity

75 hp 117 L 56 kW

Hydraulic System

Hydraulic Tank Capacity

208.2 L

Tyres

• Standard

445/50D710 24 ply Urethane-Filled

Standard Features

- Platform 0.91 m x 2.44 m
- Side Entry Self-Closing Self-Locking Gate
- Selectable Capacity Envelope
- Drive-Out Extendable Axles
- 180° Hydraulic Platform Rotator
- AC Receptacle in Platform
- Tilt Light and Alarm
- Swing-Out Engine Tray
- 12V-DC Auxiliary Power
- Hourmeter
- Control ADE® System

- Full-Time 4WD
- 3 Selectable Steering Modes
- Proportional Controls
- Engine Distress Warning/Shutdown— Selectable via JLG Analyzer
- 445/50D710 Foam-Filled Rim Protector Lug Tread Tyres
- Platform Console Machine Status Light Panel*
- Lifting/Tie Down Lugs
- All Motion Alarm
- 5.5kVA Generator
- * Provides indicator lights at platform control console for system distress, fuel level, low fuel, 5 degree tilt light, and foot switch status.



Accessories & Options

- .91 x 1.83 m Platform Entry
- Mesh to Mid Rail
- Light Package
- Soft Touch System
- Special Hydraulic Oils
- Console Cover
- Corner Storage Tray
- ClearSky®
- SkyGuard™

1. Includes platform mounted worklights and drive/backup lights.



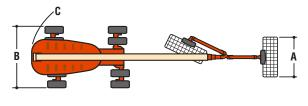
1200SJP

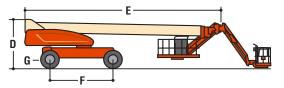
ULTRA SERIES BOOM LIFT



Dimensions

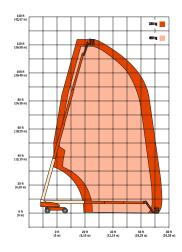
All dimensions are approximate.





A. Platform Size	0.91 x 2.44 m
B. Overall Width Axles Retracted	2.49 m
Overall Width Axles Extended	3.81 m
C. Tailswing	1.67 m
D. Stowed Height	3.05 m
E. Overall Length Jib Stowed	10.64 m
Overall Length Jib Deployed	13.69 m
F. Wheel Base	3.81 m
G. Ground Clearance	
Axle	30 cm
Chassis	65 cm

Load Chart





The JLG "1 & 5" Warranty

ILG Industries, Inc. backs its products with its exclusive "1.8.5" Warranty. We provide coverage on all products for one (1) full year and cover all specified major structural components for five (5) years. Due to continuous product improvements, we reserve the right to make specification and/or equipment changes without prior notification. This machine meets or exceeds AS/NZS 1418.10 2011 as originally manufactured for intended applications.

JLG Industries (Australia) 358 Park Road

358 Park Road Regents Park, NSW 2143 Telephone 02 8718 6300 Fax 02 8718 6377

www.jlg.com.au

An Oshkosh Corporation Company